

# **UPlan Reference Guide:**

**Tuition and Fee Revenue Calculator** 



© [2024-2025] "University of California San Francisco (UCSF)"

#### Ownership of Copyright

 $The \ copyright \ in \ this \ material \ (including \ without \ limitation \ the \ text, \ artwork, \ photographs, \ and \ images) \ are \ owned \ by \ UCSF.$ 

#### **Copyright License**

UCSF grants to you a non-exclusive royalty-free revocable license to:

- View this material on a computer
- Store this course in your cache or memory
- Print pages or material from this course for your own personal and non-commercial use

#### All rights reserved.

#### **Enforcement of Copyright**

UCSF takes the protection of its copyright very seriously. If UCSF discovers that copyrighted materials have been used in contravention of the license above, UCSF may bring legal proceedings against you seeking monetary damages and an injunction to stop you from using the materials.





# Reference Guide: Tuition and Fee Revenue Calculator

This reference guide discusses the Tuition and Fee Calculator in the General Planning module.

# **Reference Guide Objectives**

This document is intended to enable planners to:

- Understand the model for recording tuition revenue and transfers
- Explain the purpose of the Tuition and Fee Revenue Calculator
- Enter or adjust revenue drivers on the calculator
- Grasp the limitations of spreading capability on the calculator and the ways to address them
- Generate reports displaying tuition and fee revenue plans
- Plan tuition and fee revenue transfers



# **Tuition and Fee Funds in PeopleSoft**

Actual tuition and fee revenue is identified in several ways in the PeopleSoft General Ledger.

#### **Fund**

There are 12 funds that identify tuition and fees.

Fund Number	Fund Description
3000	Tuition
3010	Nonresident Tuition
3020	Summer sessions
3030	Prof degree tuition, medical
3040	Prof degree tuition, dentistry
3050	Prof degree tuition, nursing
3051	Prof Tuition, Nursing DNP
3060	Prof degree tuition, pharmacy
3070	Misc professional fees
3080	Other student programs (self-supporting programs)
3100	Student services fee
3110	Other student fees

#### **Project**

Control points or departments that generate Tuition and fee revenue may use the general undesignated project (Project 1111111) or a specific designated Project to record program revenue and expenses.

#### **Account**

The Account tree includes a series of posting-level accounts for recording tuition and fee revenue by the type of tuition or fee and by term. When tuition and fee revenue is generated, it should be recorded in one of the tuition and fee revenue accounts (40001 through 40404). These accounts should be used by the unit that initially generates the tuition and fee revenue.

The account for identifying tuition and fee revenue transfers is 74400. This transfer account should be used when the unit that originally generated the tuition and fee revenue is transferring the funds to another unit.

The revenue accounts and the transfer account roll up to the same Level C Account in the Account tree.

**Note:** The use of Fund and Account should correspond when revenue is recorded. For example, revenue for Fund 3040: Prof degree tuition, dentistry should be recorded in one of the accounts under 4302E: Differential fee – professional school.



Level C	Level E	Level F Posting-Level Accounts			
4300C Student	4300E	Tuition - nonresident	40001	Nonres suppl tuition GradAc FA	
tuition & fees			40002	Nonres suppl tuition GradAc WI	
			40003	Nonres suppl tuition GradAc SP	
			40004	Nonres supl tuition GradPro FA	
			40005	Nonres supl tuition GradPro WI	
			40006	Nonres supl tuition GradPro SP	
	4301E	Tuition/fees - mandatory	40101	Tuition-mandatory GradAcad FA	
			40102	Tuition-mandatory GradAcad WI	
			40103	Tuition-mandatory GradAcad SP	
			40104	Tuition/fees-mandatory-summer	
			40105	Tuition-mandatory GradProf FA	
			40106	Tuition-mandatory GradProf WI	
			40107	Tuition-mandatory GradProf SP	
			40108	Tuition - Post Baccalaureate	
			40109	Certificate Program Fee FA	
			40110	Certificate Program Fee WI	
			40111	Certificate Program Fee SP	
			40112	Certificate Program Fee SU	
	4302E	Differential fee - prof school	40201	Professl school fee diff-fall	
			40202	Professl school fee diff-winter	
			40203	Professl school fee diff-spring	
			40204	Professl school fee diff-summer	
	4303E	Self-support programs	40301	Self-support prog fee-fall	
			40302	Self-support prog fee-winter	
			40303	Self-support prog fee-spring	
			40304	Self-support prog fee-summer	
	4304E Student tuition & fee	Student tuition & fees (other)	40401	Application for admission	
			40402	Student fees - other	
			40403	Fee exemption-veterans	
			40404	Student tuition/fee write-offs	
			40405	Student Fees - Campus Based	
			40406	Student Re-Application Fee	
			40407	Student Filling Fees	
			40408	Student Service Fee - FA	
			40409	Student Service Fee - WI	
			40410	Student Service Fee - SP	

UPLAN JOB AID 05/22/2025 5



		40411	UCGPC Systemwide Fee
		40500	SFA scholarship allowance
4305E	Transfer tuition & fees	74400	Tfr - tuition and fees

## **Tuition and Fee Funds in UPlan**

# **Fund and Project**

All tuition and fee funds are available for planning in UPlan. There are also no differences for UPlan handling of the Project dimension as it relates to tuition and fee funds.

#### **Account**

On the UPlan General Planning Revenue and Expense form, two accounts are identified as planned revenue and operating revenue transfers of tuition and fee funds:

- Level C Account 4300C is used for planning tuition and fee revenue as it is received by the generating unit. This row will be gray for the forecast and plan months, and will be populated based on the data entered in the Tuition and Fee Revenue Calculator form.
- **Tfr Tuition and Fee** is used for operating revenue transfers of tuition and fee funds planned in the Commitment Tracking module

Note that both actual revenues and actual transfers will appear in the Level C Account row.

# **Tuition and Fee Revenue Calculator Form**

The UPlan Tuition and Fee Revenue Calculator form provides planners with a way to calculate and adjust their tuition and fee revenue based on planned enrollments and tuition/fee levels, thereby keeping a record of the drivers that planners used in generating their revenue estimates.

The form allows for tuition and fee revenue to be calculated using two separate tuition/fee levels and in addition allows for a lump sum adjustment to total revenue.

For each of the tuition rates, the revenue amount is calculated as follows:

Revenue = (Enrollment – Enrollment Waivers) \* Tuition Level

The Tuition and Fee Calculator Form is structurally similar to the Revenue and Expense form.



ask - Tuition and Fee Rever	nue Calculator	Task Instructions			
333021: P_PC Ce	ntra 🔻	3060: Prof degree	tu ▼ 1111111: Ge	eneral Unspecific	▼ →
	2024-25	2024-25	2024-25	2025-26	2026-27
	Actual	Plan	Forecast	Plan	Plan
	Final	Final	Working	Working	Working
	YearTotal	YearTotal	YearTotal	YearTotal	YearTotal
Enrollment 1				400	400
Enrollment Waiver 1				5	
Tuition Fee Level (\$) 1				15,000	15,500
Tuition & Fee Revenue 1				5,925,000	6,122,500
Enrollment 2				100	100
Enrollment Waiver 2				3	
Tuition Fee Level (\$) 2				20,000	20,500
Tuition & Fee Revenue 2				1,940,000	1,988,500
Tuition Adjustment				5,000	5,000
Total Tuition & Fees Revenue				7,870,000	8,116,000

# **Page Filters and Columns**

The Page Filters include DeptID, Fund and Project. Fund choices are limited to the 11 tuition and fee funds. In addition, the columns contain the same Scenario, Version, Year, and Period options that are found on the Revenue and Expense form.

#### **Rows**

Row	Row Label	Usage
1	Enrollment 1	The planned total number of students enrolled for the first
		tuition revenue calculation.
2	Waiver 1	The planned number of enrolled students who are eligible for
		tuition/fee waivers for the first tuition revenue calculation
3	Tuition Fee Level 1	The level of tuition (tuition rate) for the first tuition revenue
		calculation.
4	Revenue 1	Revenue from tuition level 1, calculated as the tuition level
		multiplied by the enrollment level 1 less enrollment waivers 1.
5	Enrollment 2	The planned total number of students enrolled for the second
		tuition revenue calculation.
6	Waiver 2	The planned number of enrolled students who are eligible for
		tuition/fee waivers for the second tuition revenue calculation
7	Tuition Fee Level 2	The level of tuition (tuition rate) for the second tuition revenue
		calculation.
8	Revenue 2	Revenue from tuition level 1, calculated as the tuition level
		multiplied by the enrollment level 2 less enrollment waivers 2.

UPLAN JOB AID 05/22/2025



9	Adjustment	This field is available for making an adjustment to the total
		revenue amount for the DFP combination. The adjustment
		should be a dollar amount.
10	Total Revenue	The total revenue amount for the DFP, calculated as the sum of
		the two individually calculated revenue amounts and the
		adjustment amount.

The rows on the Tuition and Fee Revenue Calculator form are different. Instead of the revenue and expense accounts that appear on the Revenue and expense form, it has rows for enrollment, tuition waivers, tuition rates, and adjustment value, and calculated amounts.

# **Spreading on the Tuition and Fee Revenue Calculator**

In order to ensure that revenue amounts are calculated correctly, spreading of values from YearTotal to Months is only enabled for the Tuition Fee Level rows and the Adjustment row. Thus, a Tuition/Fee revenue amount entered in the YearTotal column will spread evenly to the 12 months of the year. An adjustment entered in the YearTotal column will be treated similarly.

Enrollment and Waiver values entered in the YearTotal column will not spread, but instead will "fill" — that is, the same value will be entered in each of the monthly cells. In this way, the form assumes that enrollment is constant over the course of the year, and tuition/fee amounts are paid proportionally by students over the course of the year.

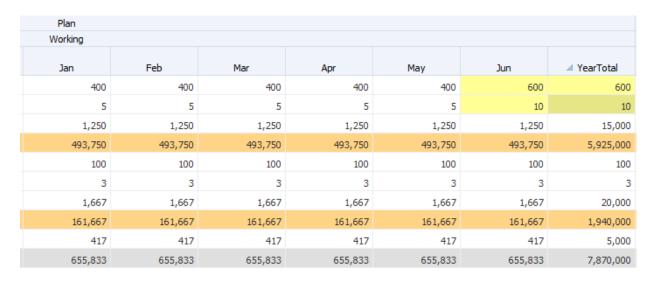
Plan						
Working						
Jan	Feb	Mar	Apr	May	Jun	✓ YearTotal
400	400	400	400	400	400	400
5	5	5	5	5	5	5
1,250	1,250	1,250	1,250	1,250	1,250	15,000
493,750	493,750	493,750	493,750	493,750	493,750	5,925,000
100	100	100	100	100	100	100
3	3	3	3	3	3	3
1,667	1,667	1,667	1,667	1,667	1,667	20,000
161,667	161,667	161,667	161,667	161,667	161,667	1,940,000
417	417	417	417	417	417	5,000
655,833	655,833	655,833	655,833	655,833	655,833	7,870,000



## Adjusting Row Spreading on the Tuition and Fee Revenue Calculator

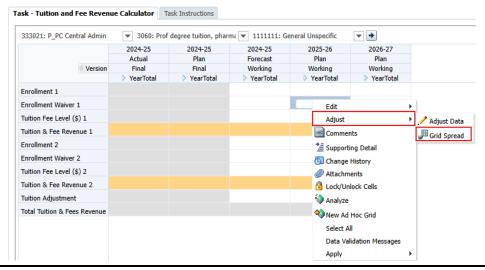
The first time data are entered into the YearTotal column for Enrollment and Enrollment waiver rows, the monthly cells will fill with the value entered. Subsequent adjustments to the YearTotal column will not fill all of the monthly cells, but instead will only adjust the value for June.

In the screenshot below, the YearTotal value for Enrollment 1 has been changed from 400 to 600 and the YearTotal value for Enrollment Waiver 1 has been changed 5 to 10. However, these new values have only spread to the June period.



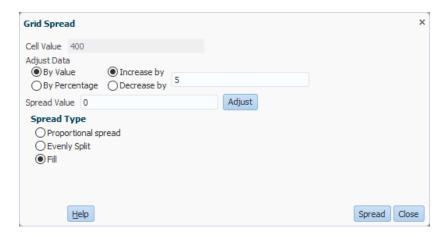
#### To adjust row spreading on the Tuition and Fee Revenue Calculator:

1. Right-click on the row and choose Adjust then Grid Spread.





2. In the Grid Spread pop-up box, change the Spread Value to "0" and choose "Fill" and Spread.

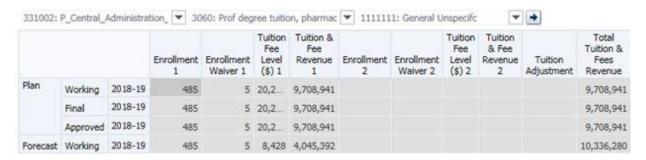


The row has now been re-set, and spreading will fill correctly using the YearTotal column.

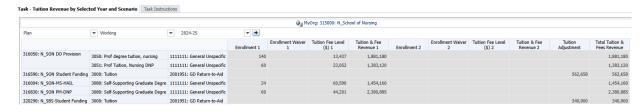
# **Tuition and Fee Revenue Calculator Reports**

UPlan includes two Form Reports specifically for reviewing tuition and fee revenue plans.

The Tuition Revenue by Selected DFP report shows the YearTotal values for each element of the calculated revenue total for a selected DeptID – Fund – Project combination. Rows are displayed for each Scenario, Version, and Year in the system.



The Tuition Revenue by Selected Year and Scenario report shows the YearTotal values for each element of the calculated revenue total for a selected Scenario – Version – Year combination. Rows are display for each DFP combination in the designated MyOrg.





# **Planning Transfers in Commitment Tracking**

As described above, planners in units that initially generate tuition and fee funds should record that revenue using the Tuition and Fee Revenue Calculator. Then, if they transfer any of their tuition and fee funds to other units, they should use the Commitment Tracking module to plan those transfers. We encourage planners to use a single commitment with multiple distributions to plan all of their tuition and fee transfers. Similar to the handling of the State Educational Appropriation, departments generating tuition and fee funds may want to use cascading commitments to transfer funds.

## **Operating (Above the Line) Transfers**

Transfers that represent the movement of operating funds (as opposed to dean's support or other temporary subsidies) should be recorded with the "Allocations and Other Operating Transfers" Transfer Type member. In these cases, when combined with a tuition or fee fund number, the planned transfer will appear on the "Tfr Tuition\_C" or "Tfr Tuition\_E" line of the General Planning Revenue and Expense form. For actual transfers in PeopleSoft, analysts should use Account 74xxx Tuition and Fee Transfers.

#### **Planning Transfers to the Financial Aid Office**

Specifically, units that generate Professional Degree Supplemental Tuition (PDST) should plan a transfer in the Commitment Tracking module to provide the Financial Aid Office with the appropriate share of PDST funds for financial aid. Use the following fields to plan transfers to the Financial Aid Office, based on your program:

Field	Member
Target DeptID	472117: S_SFA Awards - General
	472118: S_SFA Awards - Dentistry
	472119: S_SFA Awards - Medicine
	472120: S_SFA Awards - Nursing
	472121: S_SFA Awards - Pharmacy
	472122: S_SFA Awards - Dental Hygiene
	472123: S_SFA Awards - Phys Therapy
	472124: S_SFA Awards - Post-Baccs
	472125: S_SFA Awards - Dent Post Grad
	472126: E_SFA Awards - Grad Academic
	472134: S_SFA Awards - GME
	472141: S_SFA Awards - Translational M
Target Project	1111111 General unspecified
Transfer Type	Allocations and Other Operating Transfers
Approval Date	Any valid date

UPLAN JOB AID 05/22/2025 11



For financial aid funded from Tuition, Student Service Fees or any other centrally-managed source, Budget and Resource Management will manage commitments as follows:

- Professional student financial aid: Target DeptID 472117 "S\_SFA Awards General", Target Project 1111111
- Graduate student financial aid: Target DeptID 471071 "S\_Grad Stdt Support Programs", Target Project 2001951

With respect to spreading these commitments across months for Year 0 and Year 1, transfer amounts should be entered in a way that reflects the way actual transfers in PeopleSoft will occur. If transfer journals will be submitted to PeopleSoft on a quarterly basis, then the planned commitment in the Commitment Tracking module should reflect that pattern.

## Non-operating (Below the Line) Transfers

Transfers that represent non-operating support (such as dean's support or other temporary subsidies) should be recorded with the appropriate Transfer Type member. In these cases, the planned transfer will appear in the Other Changes of the General Planning Revenue and Expense form. For actual transfers in PeopleSoft, analysts should use the appropriate Level F Account from the Other Changes section of the Account tree.